

Digital Cookie®

This cookie season, superpower your sale by adding Digital Cookie® to your toolkit.



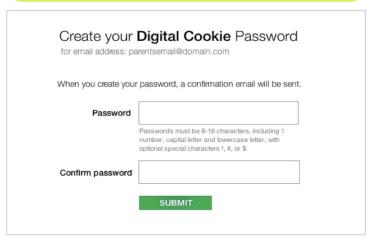
Use the Digital Cookie app to sell cookies wherever you go!

The app makes it easy for you to take payment from customers purchasing cookies.

Ensure that your Girl Scout is "opted in" to emails in their membership record so that you receive the Digital Cookie Registration email.

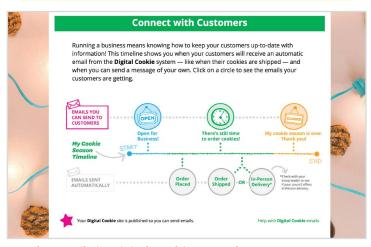
Become a true cookie boss in four easy steps!

1. Register for Digital Cookie®



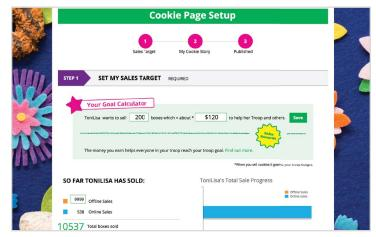
Look for the Digital Cookie registration email in your inbox to register. If you can't find it, contact customercare@gsofct.org

3. Invite Customers



Use the emails in Digital Cookie to reach out to customers. Ask them to visit your site, purchase, and share your site. Also, post your site on social media.

2. Set Up Your Site



Take a few minutes to set your sales goal, share your cookie story, and upload a fun picture or video. Then publish and go!

4. Track Your Goal



Use your Digital Cookie platform to track sales and inventory and check progress towards your goal.